B03 CHRISTY®

COVER

Style:	Flush
Material:	Reinforced Concrete
Model:	9" x 14"
Weight:	12 lbs
Options:	Special Markings
Surface:	Skid Resistant & Marked*
Coefficient of	
Friction:	>0.6 ASTM 1028
Performance:	ASTM C 857, WUC 3.6

Cover comes standard with permanent markings for manufacturer, load rating, model size and manufacturing location.

BODY

Material:	Reinforced Concrete with
	Composite Cap
Model:	9" x 14"
Weight:	74 lbs
Wall Type:	Straight
Mouseholes:	0 - 2
Performance:	ASTM C 857, WUC 3.6

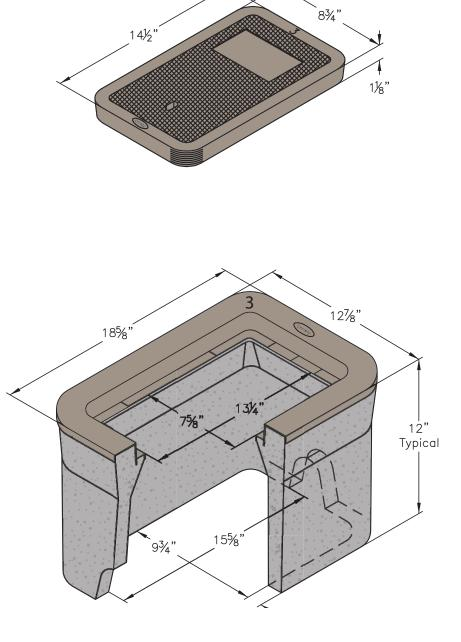
EXTENSION

Material:	Reinforced Concrete
Depth:	12"
Weight:	87 lbs

LOAD RATING / NOTES

LIGHT DUTY PEDESTRIAN / GREENBELT

For use in non-vehicular traffic situations only. Weights and dimensions may vary slightly. Actual load rating is determined by the box and cover combination.



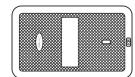
B03 CHRISTY®

COVER OPTIONS

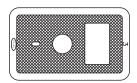
Concrete, Flush Solid Concrete, Flush Solid with AMR Opening Cast Iron, Flush Solid Steel Checker Plate, Solid

COVER OPTIONS

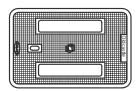
Galvanizing (Steel Covers)




Concrete Flush



Concrete with AMR Opening



Cast Iron Flush



Steel Checker Plate

WARNING: Cancer and Reproductive Harm - www.P65Warnings.ca.gov

All information contained on this sheet is current at the time of publication. Oldcastle reserves the right to discontinue or update product information without notice. Revision 12/04/18 © 2018 Oldcastle Infrastructure



oldcastleinfrastructure.com (800) 735-5566