# **N30**

## **CHRISTY**®

#### **COVER**

Style: Flush

Material: Composite with UV Inhibitor

Model: 14" x 23" Weight: 44 lbs

Options: Special Markings

Surface: Skid Resistant & Marked\*

Coefficient of

Friction: >0.6 ASTM 1028
Performance: ASTM C 857, WUC 3.6

Cover comes standard with permanent markings for manufacturer, load rating, model size and manufacturing location.

### **BODY**

Material: Reinforced Concrete with

Composite Cap

Model: 18" x 27"
Weight: 138 lbs
Wall Type: Straight
Mouseholes: 0 - 2

Performance: ASTM C 857, WUC 3.6

#### **EXTENSION**

Material: Reinforced Concrete

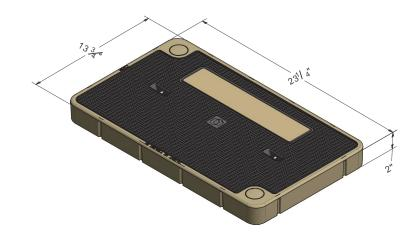
Depth: 12" Weight: 116 lbs

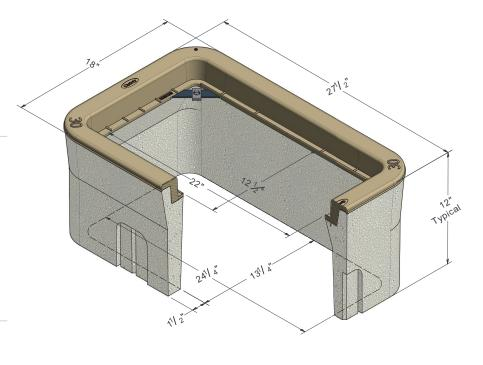
## **LOAD RATING / NOTES**



LIGHT DUTY
PEDESTRIAN / GREENBELT

For use in non-vehicular traffic situations only. Weights and dimensions may vary slightly. Actual load rating is determined by the box and cover combination.







Bolt Down Detail



# **N30**

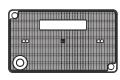
## **CHRISTY**®

### **COVER OPTIONS**

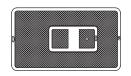
R-Series, Flush Solid R-Series, Flush with AMR Opening Concrete, Flush with Cast Iron Reader Door Concrete, Flush with Concrete Reader Lid Steel Checker Plate, Solid Steel Checker Plate, with Reader Door



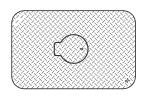
Bolt Down Locking (R-Series Covers) Galvanizing (Steel Covers) **EMS Marker** 




R-Series with AMR Opening



Concrete with Concrete Reader Lid



Steel with 8" Round Reader Door



Concrete with Cast Iron Reader Door



Steel Checker Plate



**WARNING:** Cancer and Reproductive Harm - www.P65Warnings.ca.gov

All information contained on this sheet is current at the time of publication. Oldcastle reserves the right to discontinue or update product information without notice.



