N52

CHRISTY®

COVER

Style: Flush 3 Piece)
Material: Reinforced Concrete

Model: 30" x 48" Weight: 532 lbs

Options: Special Markings

Surface: Skid Resistant & Marked*

Coefficient of

Friction: >0.6 ASTM 1028
Performance: ASTM C 857, WUC 3.6

Cover comes standard with permanent markings for manufacturer, load rating, model size and manufacturing location.

BODY

Material: Reinforced Concrete with

Composite Cap

Model: 30" x 48" Weight: 454 lbs Wall Type: Straight Mouseholes: 0

Performance: ASTM C 857, WUC 3.6

EXTENSION

Material: Reinforced Concrete

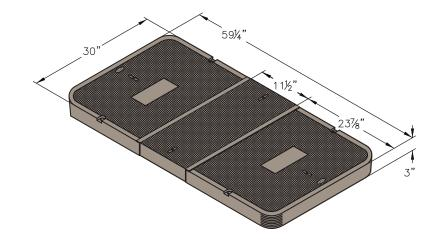
Depth: 10" Weight: 308 lbs

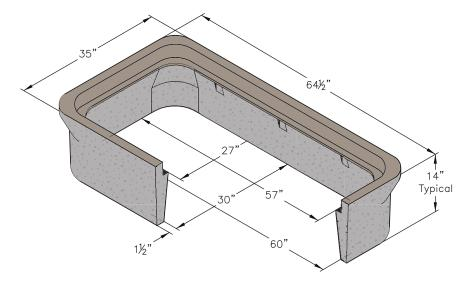
LOAD RATING / NOTES

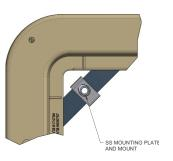


LIGHT DUTY
PEDESTRIAN / GREENBELT

For use in non-vehicular traffic situations only. Weights and dimensions may vary slightly. Actual load rating is determined by the box and cover combination.







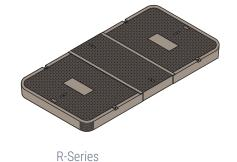
Bolt Down Detail

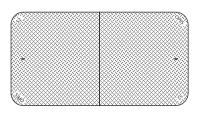
N52

CHRISTY®

COVER OPTIONS

R-Series, Flush Solid (3 Piece) Steel Checker Plate, Solid (2 Piece)





Steel Checker Plate

COVER OPTIONS

Bolt Down Locking (R-Series Covers) Galvanizing (Steel Covers) **EMS Marker**



WARNING: Cancer and Reproductive Harm - www.P65Warnings.ca.gov

All information contained on this sheet is current at the time of publication. Oldcastle reserves the right to discontinue or update product information without notice.



