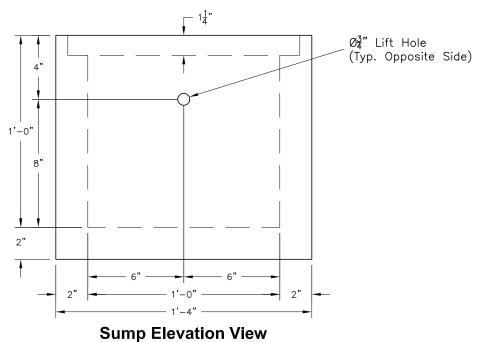


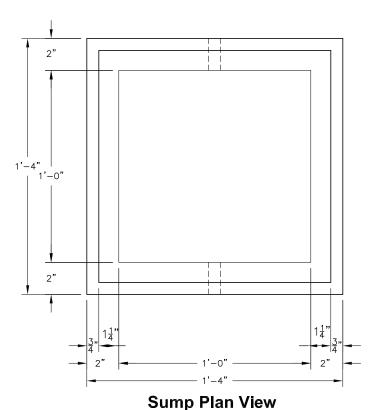
Electrical Sump Kit Components			
Item Code	Quantity	Description	Weight
1003500	1	12" x 12" x 12" Sump	161 lbs.
7110700	1	14" x 14" Sump Grate	75 lbs.



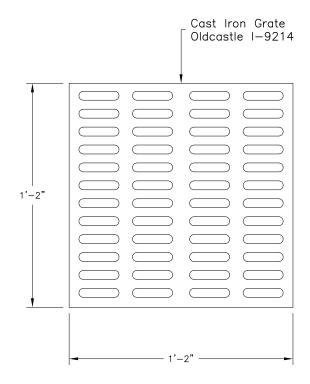
12" x 12" Sump Model: 1212 Sump



(Grate Not Shown For Clarity)



(Grate Not Shown For Clarity)



**Grate Plan View**