B09

CHRISTY[®]

COVER

Style:	Flush
Material:	Composite with UV Inhibitor
Model:	10" x 15"
Weight:	20 lbs
Options:	Bolt Down Kit
	Special Markings
Surface:	Skid Resistant & Marked*
Coefficient of	
Friction:	>0.6 ASTM 1028
Performance:	ASTM C 857, WUC 3.6

Cover comes standard with permanent markings for manufacturer, load rating, model size and manufacturing location.

BODY

Material:	Reinforced Concrete with
	Composite Cap
Model:	20" x 15"
Weight:	12" Depth: 90 lbs
Wall Type:	Straight
Mouseholes:	0 - 2
Performance:	ASTM C 857, WUC 3.6

EXTENSION

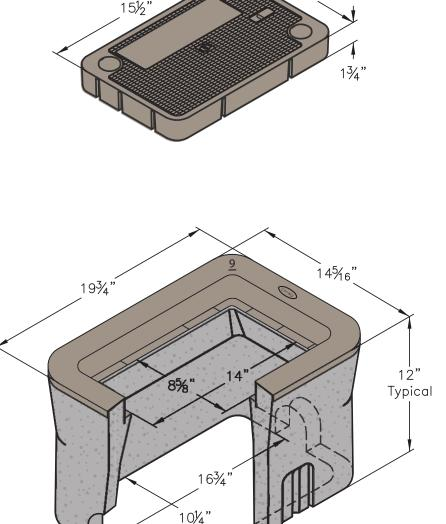
Material:	Reinforced Concrete
Depth:	12"
Weight:	87 lbs

LOAD RATING / NOTES



LIGHT DUTY PEDESTRIAN / GREENBELT

For use in non-vehicular traffic situations only. Weights and dimensions may vary slightly. Actual load rating is determined by the box and cover combination.



101/16"



oldcastleinfrastructure.com (800) 735-5566

13%"

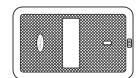
B09 CHRISTY®

COVER OPTIONS

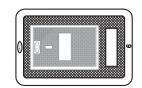
R-Series, Flush Solid R-Series, Flush with AMR Opening Concrete, Flush with Cast Iron Reader Door Concrete, Slab Cast Iron, Flush Solid Steel Checker Plate, Solid Steel Checker Plate, with Reader Door

COVER OPTIONS


Bolt Down Locking (R-Series Covers) Universal TL Key Locking (Cast Iron Covers) Galvanizing (Steel Covers)



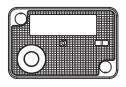
Concrete Flush



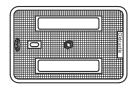
Concrete with Cast Iron Reader Door




Steel with 6" Round Reader Door



R-Series with AMR Opening



Cast Iron Flush



Steel Checker Plate

WARNING: Cancer and Reproductive Harm - www.P65Warnings.ca.gov

All information contained on this sheet is current at the time of publication. Oldcastle reserves the right to discontinue or update product information without notice.



Revision 10/26/21 © 2021 Oldcastle Infrastructure

oldcastleinfrastructure.com (800) 735-5566