## **B16**

### **CHRISTY**®

#### **COVER**

Style: Flush

Material: Composite with UV Inhibitor

Model: 11" x 21" Weight: 32 lbs

Options: Special Markings

Surface: Skid Resistant & Marked\*

Coefficient of

Friction: >0.6 ASTM 1028
Performance: ASTM C 857, WUC 3.6

Cover comes standard with permanent markings for manufacturer, load rating, model size and manufacturing location.

#### **BODY**

Material: Reinforced Concrete with

Composite Cap

Model: 25" x 16"
Weight: 112 lbs
Wall Type: Straight
Mouseholes: 0 - 2

Performance: ASTM C 857, WUC 3.6

### **EXTENSION**

Material: Reinforced Concrete

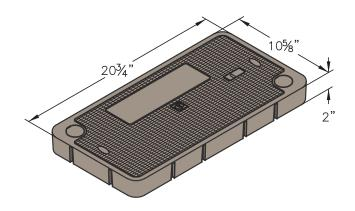
Depth: 12" Weight: 113 lbs

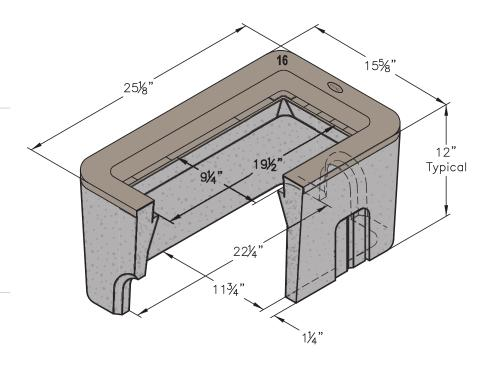
## **LOAD RATING / NOTES**



LIGHT DUTY
PEDESTRIAN / GREENBELT

For use in non-vehicular traffic situations only. Weights and dimensions may vary slightly. Actual load rating is determined by the box and cover combination.





# **B16**

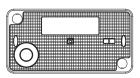
## **CHRISTY**®

#### **COVER OPTIONS**

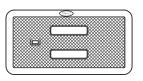
R-Series, Flush Solid R-Series, Flush with AMR Opening Concrete, Flush with Cast Iron Reader Door Cast Iron, Flush Solid Steel Checker Plate, Solid Steel Checker Plate, with Reader Door



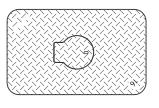
Bolt Down Locking (R-Series Covers) Galvanizing (Steel Covers)



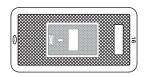
R-Series with AMR Opening




Cast Iron Flush



Steel with 6" Round Reader Door



Concrete with Cast Iron Reader Door



Steel Checker Plate

**WARNING:** Cancer and Reproductive Harm - www.P65Warnings.ca.gov

All information contained on this sheet is current at the time of publication. Oldcastle reserves the right to discontinue or update product information without notice.



